



# STEP 1 - DESIGN YOUR SPOON

## There are many possibilities and few limitations

You're pretty much free to customize as you please; however, you do have a few things to consider. Please see below for a guideline in how to design your own company-branded Sprout SPOON.

## STEP 2 - DO THE ARTWORK

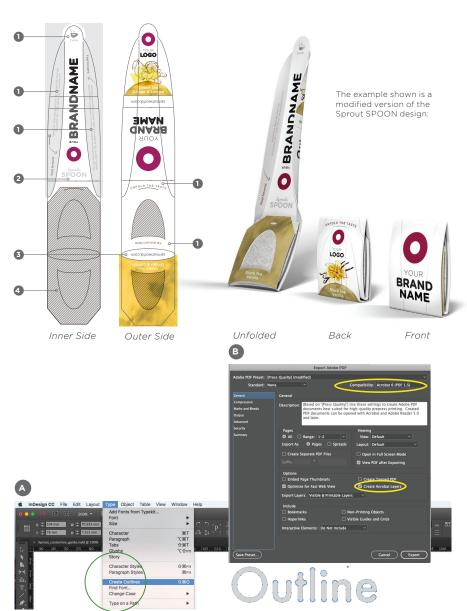
#### Please note:

- 1 This text is <u>unchangeable</u>.
- 2 The Sprout SPOON logo may <u>not</u> be replaced. Must be in either grey, black or negative (white).
- 3 The sproutworld.com web addres may <u>not</u> be changed. Must be in either grey, black or negative (white).
- 4 Not printable area.

# STEP 3 - SEND TO US

## Before you send the final artwork to us, make sure you have done the following:

- You have used the Sprout InDesign template to create your layout.
- All logos and illustrations are placed as EPS files.
- All colors are CMYK colors NO Pantone colors.
- All placed photos are high resolution with 300 dpi.
- All text is <u>outlined</u> as shown in Image A to the right.
- The print file format is a "Press Quality" PDF with bleeds and crop marks.
- When saving to PDF, set compatibility mode to Acrobat 6 (PDF 1.5) or higher, plus check the "Create Acrobat Layers" box as shown in Image B to the right.





## **FAQ - SPROUT SPOON TEMPLATES**

### Overall Template Design:

- Are there any template standards?
   Yes. Full customization (FC) and semi customization (SC)
- Can we design all the white parts with a fullcolor print/design? Yes. Let your creativity flow. As long as you use CMYK colors.
- Are there any design limitations?

Yes. Just a few.

FC - See 2 and 3

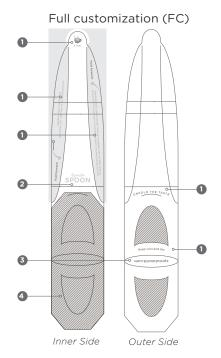
SC - See **1**, **2** and **3** 

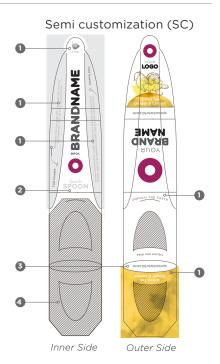
Can we change ground color of the gray color on the Inner Side?
 Yes.

### Text and Logos:

- Which text should we keep?
   You must keep "unfold the taste" + "keep cool and dry" + "sproutworld.com" and the tea name e.g. "Black Tea Vanilla"
- Can we change font, color and the language of the text (like German)? Yes.
- Are there any standards for the text?
   Yes. We recommend that you always keep the text regarding expiration date and content on your Sprout SPOON.
- Can we use our own logo?

  Yes, of course. That's the point. Have fun using your own brand. :)





# THE ARTWORK

#### Please note:

- Recommended text for full customized/unchangeable for semi customized
- 2 The Sprout SPOON logo may <u>not</u> be replaced. Must be in either grey, black or negative (white).
- 3 The sproutworld.com web address may <u>not</u> be changed. Must be in either grey, black or negative (white).
- 4 Not printable area.